

Asymmetric Synthesis of Highly Functionalized Tetrahydrothiophenes by Organocatalytic Domino Reactions

Sven Brandau, Eddy Maerten, and Karl Anker Jørgensen*

Contribution from the Danish National Research Foundation, Center for Catalysis, Department of Chemistry, Aarhus University, DK-8000 Aarhus C, Denmark

Received July 31, 2006; E-mail: kaj@chem.au.dk

Abstract: A simple approach for the formation of optically active highly functionalized tetrahydrothiophenes, which might find important use in biochemistry, pharmaceutical science, and nanoscience is presented. Development of new organocatalytic Michael-aldol domino reactions is outlined, and with the appropriate choice of additives it is possible to control the regioselectivity of these domino reactions, yielding diastereomerically pure (tetrahydrothiophen-2-yl)phenyl methanones or tetrahydrothiophene carbaldehydes in good yields and with excellent enantioselectivities up to 96% ee. The stereochemical outcome of these reactions is investigated, and the mechanism of these organocatalytic domino processes is presented.

Introduction

Substituted tetrahydrothiophenes and optically active tetrahydrothiophenes are endowed with a large spectrum of biological activities, ranging from the essential coenzyme biotin,¹ inhibitor of copper amine oxidases,² antioxidant activities,³ leukotriene antagonism,⁴ or plant growth regulations.⁵ Tetrahydrothiophenes have been also used as building blocks for new chiral ligands in asymmetric metal catalysis⁶ and organocatalysis⁷ and in natural product synthesis.⁸ In addition, adsorption and properties of the related achiral, aromatic thiophenes on gold surfaces are well known⁹ for their benefit for the synthesis of gold nanoparticles.¹⁰ More recently chiral sulfur compounds have also

- (1) (a) Imwinkelried, R. Chimia 1997, 51, 300. (b) Begley, T. P. Nat. Prod. (1) (a) Interinented, K. Chima 1977, 51, 500. (b) Begey, 1. 1. A. Rot. Rev. 2006, 23, 15. (c) Zempleni, J. Annu. Rev. Nutr. 2005, 25, 175. (d) Ward, T. R. Chem.-Eur. J. 2005, 11, 3798. (e) Fernandez-Mejia, C. J. Nutr. Biochem. 2005, 16, 424.
 (2) Qiao, C.; Ling, K.-Q.; Shepard, E. M.; Dooley, D. M.; Sayre, L. M. J. Am. Chem. Soc. 2006, 128, 6206 and references therein.
 (a) Kerner L. K. Start, Start Start Start, Start Start Start, Start, Start Start, Start Start, Start, Start Start,
- (3) Kato, T.; Tsuzuki, K. Patent Application JP 1992-147881, CAN 120: 106750; 1992.
- (4) Chorghade, M. S.; Gurjar, M. K.; Palakodety, R. K.; Lalitha, S. V. S.; Sadalapure, K.; Adhikari, S. S.; Murugaiah, A. M. S.; Rao, B. V.; Talukdar, A.; Talukdar, A.; Islam, A. Hariprasad, C.; Rao, A. V. R. Patent Application WO 1999-US15050, CAN 132:93203; 1999
- (5) Tsygoanko, V. A.; Blume, Y. B. Biopolim. Kletka 1997, 13, 484.
- (6) (a) Mukaiyama, T.; Asanuma, H.; Hachiya, I.; Harada, T.; Kobayashi, S. Chem. Lett. 1991, 7, 1209. (b) Hauptman, E.; Shapiro, R.; Marshall, W. Organometallics 1998, 17, 4976.
- See, for example: (a) Furukawa, N.; Sugihara, Y.; Fujihara, H. J. Org. Chem. **1989**, 54, 4222. (b) Li, A.-H.; Dai, L. X.; Hou, X. L.; Huang, Y.-(7)Z.; Li, F.-W. J. Org. Chem. 1996, 61, 489. (c) Julienne, K.; Metzner, P. J. 27, 11, 1997, 1998, 63, 4532. (d) Julienne, K.; Metzner, P.; Henryon, V. J. Chem. Soc., Perkin Trans. 1 1999, 731. (d) Zanardi, J.; Leriverend, C.; Aubert, D.; Julienne, K.; Metzner, P. J. Org. Chem. 2001, 66, 5620. (e) Zanardi, J.; Lamazure, D.; Miniere, S.; Reboul, V.; Metzner, P. J. Org.
- Zanardi, J.; Lamazure, D.; Miniere, S.; Reboul, V.; Metzner, P. J. Org. Chem. 2002, 67, 9083.
 (8) Williams, D. R.; Jass, P. A.; Tse, H. L. A.; Gaston, R. D. J. Am. Chem. Soc. 1990, 112, 4552.
 (9) (a) Higai, S.; Nara, J.; Ohno, T. Surf. Sci. 2006, 600, 685. (b) Sako, E.; Kondoh, H.; Nakai, I.; Nambu, A.; Nakamura, T.; Ohta, T. Chem. Phys. Lett. 2005, 413, 267. (c) Nagamatsu, S.; Kaneto, K.; Azumi, R.; Matsumoto, M.; Yoshida, Y.; Yase, K. J. Phys. Chem. B 2005, 109, 9374. (d) Noh, J.; Lett. Bulcheimer, K. View, L. Lett. Hull View, Chem. B 2005, Chem. 2007, Chem. Ito, E.; Nakajima, K.; Kim, J.; Lee, H.; Hara, M. J. Phys. Chem. B 2002, 106, 7139. (e) Liu, G.; Rodriguez, J. A.; Dvorak, J.; Hrbek, J.; Jirsak, T. Surf. Sci. 2002, 505, 295
- (10) Huang, H.; Yang, X. Colloids Surf. A, Physicochem. Eng. Aspects 2005, 255, 11.

shown new and interesting properties when adsorbed to Au-(110) surfaces.¹¹ Investigations of chiral tetrahydrothiophenes in these research areas are just beginning, and the properties of functionalized chiral tetrahydrothiophenes will probably provide new advantages and possibilities in these fields. Despite their high benefits in numerous applications, very few examples for asymmetric synthesis have been developed yet.¹²

Asymmetric domino reactions have become a powerful tool for the synthetic chemist building up efficient complex cyclic and acyclic molecules in an easy way.¹³ They can form multiple stereogenic centers and fulfill in an exemplary manner one demand of modern organic synthesis, namely, minimizing the number of manual operations and purifications in a synthetic sequence.¹⁴ However, during the past few years the field of asymmetric domino reactions has been dominated by metal catalysis,¹⁵ and only few examples have been published using organocatalysis.¹⁶ Organocatalysis is usually a nontoxic, metalfree, and selective powerful approach for the preparation of important optically active building blocks; therefore, the field of organocatalysis is a rapidly progressing area with a large number of new asymmetric reactions.17,18

- (11) (a) Kühnle, A.; Linderoth, T.; Hammer, B.; Besenbacher, F. Nature 2002, 415, 891. (b) Kühnle, A.; Linderoth, T.; Besenbacher, F. J. Am. Chem. Soc. 2003, 125, 14680.
- (a) Ponce, A. M.; Overman, L. E. J. Am. Chem. Soc. 2000, 122, 8672. (b) (a) Ponce, A. M.; Overman, L. E. J. Am. Chem. Soc. 2000, 122, 8672. (b) Desmaële, D.; Delarue-Cochin, S.; Cavé, C.; d'Angelo, J.; Morgant, G. Org. Lett. 2004, 6, 2421. (c) Popsavin, V.; Beric, O.; Velimirovic, S.; Miljkovic, D. J. Serb. Chem. Soc. 1993, 9, 717. (d) Rao, A. V. R.; Reddy, K. A.; Srinivas, N. R.; Gurjar, M. K.; Padmaja, N.; Ramakumar, S.; Viswamitra, M. A.; Swapna, G. V. T.; Jagannadh, B.; Kunwar, A. C. J. Chem. Soc., Perkin Trans. 1 1993, 1255. (e) Dehmlow, E. V.; Westerheide, P. Swategie 1002. 10, 047 R. Synthesis 1992, 10, 947.
- (13) (a) Tietze, L. F. Chem. Rev. 1996, 96, 115. (b) Tietze, L. F.; Beifuss, U. Angew. Chem., Int. Ed. Engl. 1993, 32, 131. (c) Simon, C.; Constantieux, T.; Rodriguez, J. Eur. J. Org. Chem. 2004, 4957. (d) Ramon, D. J.; Yus, M. Angew. Chem., Int. Ed. 2005, 44, 1602. (e) Guo, H.; Ma, J. Angew. Chem., Int. Ed. 2005, 45, 354. (f) Pellisier, H. Tetrahedron 2006, 62, 2143. (g) Nicolaou, K. C.; Montagnon, T.; Synder, S. A. *Chem. Commun.* **2003**, 551.
- (14) Trost, B. M. Angew. Chem., Int. Ed. Engl. 1995, 34, 259.
 (15) Wasilke, J.-C.; Obrey, S. J.; Baker, R. T.; Bazan, G. C. Chem. Rev. 2005, 105, 1001.

Here we report the development of a new organocatalytic Michael—aldol domino reaction for the synthesis of diastereoand enantiomerically pure tetrahydrothiophenes, building up highly functionalized tetrahydrothiophenes with three stereocenters in one step. We will present how the regioselectivity can be controlled, leading to formation of different tetrahydrothiophenes, namely, tetrahydrothiophene carbaldehydes **1** or (tetrahydrothiophen-2-yl)phenyl methanones **2**, by the appropriate choice of simple additives to the organocatalytic system (Scheme 1). The common intermediate **3** for both tetrahydrothiophenes is synthesized by the first reaction in this domino reaction, a Michael addition of a nucleophilic thiol **5**¹⁹ to different aliphatic α , β -unsaturated aldehydes **4**.

Results and Discussion

Acid-Catalyzed Domino Reactions. The organocatalytic Michael—aldol domino reaction of thiol **5** with different aliphatic α,β -unsaturated aldehydes **4** was first investigated under acidic conditions. The enantioselective formation of tetrahydrothiophene carbaldehydes **1** was initially developed by reaction of (*E*)-4-methylpent-2-enal **4a** and 2-mercapto-1-phenylethanone **5** in different solvents in the presence of the L-proline derivative (*S*)-2-[bis(3,5-bistrifluoromethylphenyl)trimethylsilanyloxymethyl]-pyrrolidine (*S*)-**6**²⁰ as the catalyst (Table 1).

The reaction performed well in toluene at room temperature (Table 1, entry 1), yielding the tetrahydrothiophene carbaldehyde 1a in 40% overall yield and 92% ee as a single regio- and diastereomer. Spectroscopic experiments revealed that the domino reaction of (E)-4-methylpent-2-enal 4a and 2-mercapto-1-phenylethanone 5 needs 5 days for completion. It turned out that in the presence of benzoic acid, the reaction time is shortened from 5 to 2 days without any loss of selectivity in 1a, which is obtained now in 56% yield and 94% ee as a single isomer (entry 2). Screening of different solvents in Table 1 showed that the reaction gave the highest yield and enantioselectivity of the desired product **1** in aromatic solvents (entries 2-4). Using *n*-pentane, product **1a** was formed in a good yield of 63% over two steps but in slightly lower enantioselectivity (entry 5). Decomposition products were detected in polar, aprotic solvents; therefore, the desired tetrahydrothiophene 1a was obtained in lower yields (entry 6-10). The enantioselectivity of 1a in these solvents was between 10% and 80% ee, showing

that conjugate addition of the thiol to the α , β -unsaturated aldehyde is accomplished in a more nonstereoselective way than in nonpolar solvents. Performing the reaction in H₂O (entry 11), we observe formation of two regioisomers, the tetrahydrothiophene carbaldehyde **1a** in 26% yield and 96% ee and the (tetrahydrothiophen-2-yl)phenyl methanone **2a** in 16% yield

- (18) For some recent feature articles of enamine- and imine-catalysis, see, for For some recent feature articles of enamine- and imme-catalysis, see, for example: (a) List, B. Chem. Commun. 2006, 819. (b) Marigo, M.; Jørgensen, K. A. Chem. Commun. 2006, 2001. For application of enamine catalysis in Michael additions, see, for example: (c) Chi, Y.; Gellman, S. H. J. Am. Chem. Soc. 2005, 7, 4253. (d) Peelen, T. J.; Chi, Y.; Gellman, S. H. J. Am. Chem. Soc. 2005, 127, 11598. (e) Cao, C.-L.; Ye, M.-C.; Sun, X.-L.; Tang, Y. Org. Lett. 2006, 8, 2901. (f) Zu, L.; Wang, J.; Li, H.; Wang, W. Org. Lett. 2006, 8, 3077. (g) Luo, S.; Mi, X.; Zhang, L.; Liu, S.; Xu, H.; Cheng, J.-P. Angew. Chem., Int. Ed. 2006, 45, 3093. (h) Huang, H.; Jacobsen, E. N. J. Am. Chem. Soc. 2006, 128, 7170. (i) Mase, N.; Wanabe, K. Yoda H.; Takabe, K.; Tanaka, F.; Barbas, C. E. III L. Am. Chem. Soc. K.; Yoda, H.; Takabe, K.; Tanaka, F.; Barbas, C. F., III J. Am. Chem. Soc. 2006, 128, 4966. For application of enamine catalysis in Mannich reactions, 2005, 126, 4260. 161 application of chamme characteristics in Manuel relations, see, for example: (j) Mitsumori, S.; Zhang, H.; Cheong, P. H.-Y.; Houk, K. N.; Tanaka, F.; Barbas, C. F., III *J. Am. Chem. Soc.* 2006, 128, 1040.
 (k) Kano, T.; Yamaguchi, Y.; Tokuda, O.; Maruoka, K. *J. Am. Chem. Soc.* 2005, 127, 16408. (l) List, B. *J. Am. Chem. Soc.* 2000, 122, 9336. (m) Enders, D.; Grondal, C.; Vrettou, M. Angew. Chem., Int. Ed. 2005, 117, 11478. 4147. For application of enamine catalysis in fluorinations, see, for example: (n) Enders, D.; Hüttl, M. R. M. Synlett 2005, 991. (o) Marigo, example: (n) Enders, D.; Huttl, M. R. M. Synlett 2005, 991. (o) Margo,
 M.; Wabnitz, T. C.; Fielenbach, D.; Braunton, A.; Kjærsgaard, A.;
 Jørgensen, K. A. Angew. Chem., Int. Ed. 2005, 44, 3703. (p) Steiner, D.
 D.; Mase, N.; Barbas, C. F., III Angew. Chem., Int. Ed. 2005, 44, 3706.
 (q) Beeson, T. D.; MacMillan, D. W. C. J. Am. Chem. Soc. 2005, 127, 8826. (r) Brandes, S.; Niess, B.; Bella, M.; Prieto, A.; Overgaard, J.;
 Jørgensen, K. A. Chem.–Eur. J. 2006, 12, 6039. For application of enamine orthogies in chloringtione for accomple. (a) Prochy. M. B. Provin catalysis in chlorinations, see, for example: (s) Brochu, M. P.; Brown, S. P.; MacMillan, D. W. C. J. Am. Chem. Soc. 2004, 126, 4108. (t) Halland, N.; Braunton, A.; Bachmann, S.; Marigo. M.; Jørgensen, K. A. J. Am. Chem. Soc. 2004, 126, 4790. (u) Halland, N.; Lie, M. A.; Kjærsgaard, A.; Marigo, M.; Schiøtt, B.; Jørgensen, K. A. Chem.-Eur. J. 2005, 11, 7083. (v) Marigo, M.; Bachmann, S.; Halland, N.; Braunton, A.; Jørgensen, K. A. Angew. Chem., Int. Ed. 2004, 43, 5507. For application of enamine catalysis in Fielenbach, D.; Jørgensen, K. A. Angew. Chem., Int. Ed. 2005, 44, 794. For application of enamine catalysis in oxygenations, see, for example: (z) Zhong, G. Angew. Chem., Int. Ed. 2003, 42, 4247. (aa) Brown, S. P.; Brochu, M. P.; Sinz, C. J.; MacMillan, D. W. C. J. Am. Chem. Soc. 2003, Brochu, M. P.; Sinz, C. J.; MacMillan, D. W. C. J. Am. Chem. Soc. 2003, 125, 10808. (ab) Hayashi, Y.; Yamaguchi, J.; Hibino, K.; Shoji, M. Tetrahedron Lett. 2003, 44, 8293. (ac) Kumarn, S.; Shaw, D. M.; Longbottom, D. A.; Ley, S. V. Org. Lett. 2005, 7, 4189. (ad) Cordova, A.; Sunden, H.; Enqvist, M.; Ibrahem, I.; Casas, J. J. Am. Chem. Soc. 2004, 126, 8914. (ae) Mathew, S. P.; Iwamura, H.; Blackmond, D. G. Angew. Chem., Int. Ed. 2004, 43, 3317. For application of enamine catalysis in hydroxyaminations, see, for example: (af) Kano, T.; Ueda, M.; Takai, J.; Maruoka, K. J. Am. Chem. Soc. 2006, 128, 6046. For application of enamine catalysis in alkylations see for example: (ae) Vionola N. List B. J. Am. catalysis in alkylations, see, for example: (ag) Vignola, N.; List, B. J. Am. Chem. Soc. **2004**, 126, 450. For applications of iminium-ion catalysis in cycloadditions, see, for example: (ah) Kunz, R. K.; MacMillan, D. W. C. J. Am. Chem. Soc. **2005**, 127, 3240. (ai) Wilson, R. M.; Jen, W. S.; MacMillan, D. W. C. J. Am. Chem. Soc. **2005**, 127, 11616. For applications of iminium-ion catalysis in reductions, see, for example: (aj) Ouellet, S G.; Tuttle, J. B.; MacMillan, D. W. C. J. Am. Chem. Soc. 2005, 127, 32. For applications of iminium-ion catalysis in Mukaiyama–Michael reactions, see, for example: (ak) Brown, S. P.; Goodwin, N. C.; MacMillan, D. W. C. *J. Am. Chem. Soc.* **2003**, *125*, 1192. For applications of iminium-ion catalysis in Michael reactions, see, for example: (al) Prieto, A.; Halland, N.; Jørgensen, K. A. Org. Lett. 2005, 7, 3897. (am) Halland, N.; Hansen, T.; Jørgensen, K. A. Angew. Chem., Int. Ed. 2003, 42, 4955. (an) Knudsen, K. R.; Mitchell, C. E. T.; Ley, S. V. Chem. Commun. 2006, 66 and references therein
- (19) (a) Wilde, R. G.; Billheimer, J. T.; Germain, S. J.; Hausner, E. A.; Meunier, P. C.; Munzer, D. A.; Stoltenberg, J. K.; Gillies, P. J.; Burcham, D. L.; Huang, S.-M.; Klaczkiewicz, J. D.; Ko, S. S.; Wexler, R. R. *Bioorg. Med. Chem.* 1996, 4, 1493. (b) Vedejs, F.; Eberlein, T. H.; Varic, D. L. J. Am. Chem. Soc. 1982, 104, 1445. (c) Vedejs, F.; Eberlein, T. H.; Mazur, D. J.; McClure, C.; Perry, D. A.; Ruggeri, R.; Schwartz, E.; Stults, J. S.; Varie, D. L.; Wilde, R. G.; Wittenberger, S. J. Org. Chem. 1986, 51, 1556.
- (20) Recent examples using catalyst 6, see, for example: (a) Brandau, S.; Landa, A.; Franzén, J.; Marigo, M.; Jørgensen, K. A. Angew. Chem., Int. Ed. 2006, 45, 6964. (b) Marigo, M.; Fránzen, J.; Poulsen, T. B.; Zhuang, W.; Jørgensen, K. A. J. Am. Chem. Soc. 2005, 127, 4790. For application of 6 in enamine-catalyzed reactions, see: (c) Fránzen, J.; Marigo, M.; Fielenbach, D.; Wabnitz, T. C.; Kjærsgaard, A.; Jørgensen, K. A. J. Am. Chem. Soc. 2005, 127, 18296. (d) Marigo, M.; Wabnitz, T. C.; Fielenbach, D.; Jørgensen, K. A. Angew. Chem., Int. Ed. 2005, 44, 794. (e) Hayashi, Y.; Gotoh, H.; Hayashi, T.; Shoji, M. Angew. Chem., Int. Ed. 2005, 44, 4212. (f) Chi, Y.; Gellman, S. H. J. Am. Chem. Soc. 2006, 128, 6804. (g) Ibrahem, I.; Zhao, G.-L.; Sundén, H.; Córdova, A. Tetrahedron Lett. 2006, 47, 4659.

⁽¹⁶⁾ For selected organocatalytic domino reactions involving conjugate additions, see, for example: (a) Enders, D.; Hüttl, M. R. M.; Grondal, C.; Raabe, G. Nature (London) 2006, 441, 861. (b) Eder, U.; Sauer, G.; Wichert, R. Angew. Chem. 1971, 83, 492. (c) Hajos, Z. G.; Parrish, D. R. J. Org. Chem. 1974, 39, 1615. (d) Zhong, G.; Hoffmann, T.; Lerner, R. A.; Danishefsky, S. J.; Barbas, C. F., III J. Am. Chem. Soc. 1997, 119, 8131. (e) List, B.; Lerner, R. A.; Barbas, C. F., III Org. Lett. 1999, 1, 59. (f) Bui, T.; Barbas, C. F., III Org. Lett. 1999, 1, 59. (f) Bui, T.; Barbas, C. F., III Org. Lett. 1999, 1, 59. (f) Bui, T.; Barbas, C. F., III Tetrahedron Lett. 2000, 41, 6951. (g) Itoh, T.; Yokoya, M.; Miyauchi, K.; Nagata, K.; Ohsawa, A. Org. Lett. 2003, 5, 4301. (h) Halland, N.; Aburel, P. S.; Jørgensen, K. A. Angew. Chem., Int. Ed. 2004, 43, 1272. (i) Pukkinen, J.; Aburel, P. S.; Halland, N.; Jørgensen, K. A. Adu. Synth. Catal. 2004, 346, 1077. (j) Yamamoto, Y.; Momiyama, N.; Yamamoto, H. J. Am. Chem. Soc. 2004, 126, 5962. (k) Huang, Y.; Walji, A.; Larsen, C. H.; MacMillan, D. W. C. J. Am. Chem. Soc. 2005, 127, 15051. (l) Yang, J. W.; Hechavarria Fonseca, M. T.; List, B. J. Am. Chem. Soc. 2005, 127, 15036. (m) Marigo, M.; Bertelsen, S.; Landa, A.; Jørgensen, K. A. J. Am. Chem. Soc. 2006, 128, 5475. (n) Marigo, M.; Schulte, T.; Franzén, J.; Jørgensen, K. A. J. Am. Chem. Soc. 2006, 127, 15710. (o) Sundén, H.; Ibrahem, I.; Erikson, L.; Córdova, A. Angew. Chem., Int. Ed. 2005, 44, 4877. (p) Wang, W.; Li, H.; Wang, J.; Zu, L. J. Am. Chem. Soc. 2006, 128, 10354.

⁽¹⁷⁾ For recent reviews on organocatalysis, see: (a) Dalko, P. I.; Moisan, L. Angew. Chem., Int. Ed. 2004, 43, 5138. (b) Berkessel, A.; Gröger, H. Asymmetric Organocatalysis; Wiley-VCH: Weinheim, Germany, 2005. (c) Seayad, J.; List, B. Org. Biomol. Chem. 2005, 3, 719. (d) Acc. Chem. Res. 2004, 37 (8), special issue on organocatalysis.

Scheme 1. Domino Reactions to Chiral Tetrahydrothiophenes

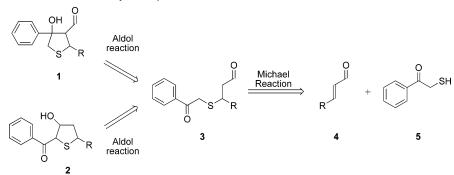
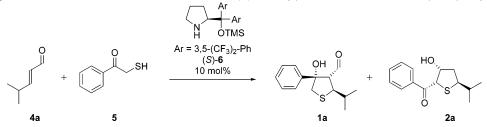


Table 1. Screening of Conditions for the Domino Reaction between (E)-4-Methylpent-2-enal 4a and 2-Mercapto-1-phenylethanone 5^a



| entry | additive | solvent | yield 1a (%) ^b | ee (%) ^c | yield 2a (%) ^b | ee(%) ^d |
|---------|---------------------|-------------------|----------------------------------|---------------------|----------------------------------|--------------------|
| 1^e | | toluene | 40 | 92 | | |
| 2^{f} | PhCO ₂ H | toluene | 56 | 94 | | |
| 3 | PhCO ₂ H | o-xylene | 54 | 93 | | |
| 4 | PhCO ₂ H | benzene | 57 | 95 | | |
| 5 | PhCO ₂ H | <i>n</i> -pentane | 63 | 92 | | |
| 6 | PhCO ₂ H | CH_2Cl_2 | 9 | 76 | | |
| 7 | PhCO ₂ H | THF | 30 | 10 | | |
| 8 | PhCO ₂ H | DCE | 17 | 80 | | |
| 9 | PhCO ₂ H | Et ₂ O | 24 | 60 | | |
| 10 | PhCO ₂ H | DME | 20 | 37 | | |
| 11 | PhCO ₂ H | H_2O | 26 | 96 | 16 | 80 |

^{*a*} All reactions were performed on a 0.25 mmol scale at room temperature for 2 days. ^{*b*} Yield of isolated product. ^{*c*} Determined by chiral HPLC after reduction to the corresponding alcohol (see below). ^{*d*} Determined by chiral HPLC. ^{*e*} Five days reaction time. ^{*f*} At 0 °C we obtained under these reaction conditions 1a in 54% yield with 95% ee; at 50 °C we observe partial decomposition.

and 80% ee. Each regioisomer is formed as a single diastereomer. Formation of the second regioisomer will be explained in detail in the mechanistic section. However, avoiding the toxicity of benzene and the harsh conditions to remove o-xylene in the crude products, we decided to use toluene as solvent for further investigations.

The reaction is general for aliphatic α,β -unsaturated aldehyde bearing different groups (Table 2). Excellent enantioselectivities were obtained for all tetrahydrothiophenes 1a-h ranging from 90% to 96% ee. No other regioisomer was detected under these reaction conditions, leading to a stereoselective domino reaction of diastereomerically pure, highly functionalized tetrahydrothiophenes 1.

Use of the enantiomeric catalyst (R)-6 for the domino reaction of thiol **5a** and α,β -unsaturated aldehyde **4a** afforded the enantiomeric product ent-1a in 51% yield and with an enantioselectivity of 89% ee (Table 2, entry 5). Use of L-proline as catalyst in this domino reaction gave product 1a in 52% yield as a single isomer but only in 2% ee (entry 6). For the Michael addition step of this domino reaction, the organocatalyst 2-[bis-(3,5-bistrifluoromethylphenyl)trimethylsilanyloxymethyl]pyrrolidine 6 could highlight the fact that this catalyst is effective in iminium-ion activation of α,β -unsaturated aldehydes, and through a steric shielding of one side of the α,β -unsaturated aldehyde, a high asymmetric induction is obtained.

The absolute configuration of the tetrahydrothiophene carbaldehydes 1 was confirmed by a single-crystal X-ray analysis of 1d (Figure 1).²¹

Tetrahydrothiophenols are sensitive compounds with regard to oxidation and elimination processes, catalyzed by, for example, acids, leading to aromatic thiophenes.²² During our studies we observed no transformation of the tetrahydrothiophenols 1 to the aromatic thiophenes. One reason for the stability of compounds 1 could be strong intra- or intermolecular hydrogen bondings. The crystal structure of 1d revealed intermolecular hydrogen bonds with a distance of 2.07(0) Å, which might prevent aromatization (Figure 2).

We were pleased to find that the tetrahydrothiophene car-

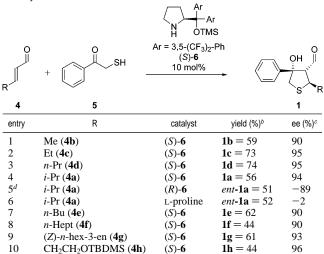
⁽²¹⁾ X-ray crystal structure analysis of 1d: Formula C14H18O2S, weight 250.36 g mol⁻¹. See Supporting Information.

⁽²²⁾ (a) Fevig, T. L.; Philips, W. G.; Lau, P. H. J. Org. Chem. 2001, 66, 2493. (b) Kaneko, H.; Yamato, Y.; Kurokawa, M. Chem. Pharm. Bull. 1968, 16, 1200. (c) Nehlsen, J.; Benzinger, J.; Kevrekidis, I. Ind. Eng. Chem. Res. 2006, 45, 518. (d) Pocar, D.; Rossi, L. M.; Stradi, R.; Trimarco, P. J. Chem. Soc., Perkin Trans. 1 1977, 2337.

⁽²³⁾ X-ray crystal structure analysis of 2c: Formula C13H16O2S, weight 236.33

g mol⁻¹. See Supporting Information. (24) Zhuang, W.; Marigo, M.; Jørgensen, K. A. *Org. Biomol. Chem.* **2005**, *3*, 3883

Table 2. Reaction of Thiol **5a** with Different α , β -Unsaturated Aldehydes under Acidic Conditions^{*a*}



^{*a*} All reactions were performed on a 0.25 mmol scale in toluene, 10 mol % catalyst, and PhCO₂H as additive. ^{*b*} Yields of isolated product. ^{*c*} Determined by chiral HPLC after reduction to the corresponding alcohol (see below). ^{*d*} Catalyst contains small amounts of inpurities (~5%).



Figure 1. X-ray crystal structure of (2*R*,3*R*,4*S*)-4-hydroxy-4-phenyl-2-propyltetrahydrothiophene-3-carbaldehyde **1d**.

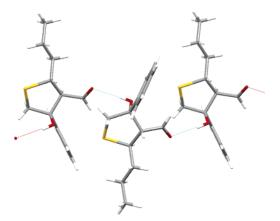
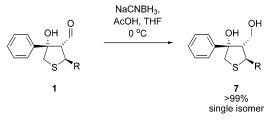


Figure 2. Hydrogen bonds in (2*R*,3*R*,4*S*)-4-hydroxy-4-phenyl-2-propyltet-rahydrothiophene-3-carbaldehyde 1d.

 $\textit{Scheme 2.}\ Reduction of Tetrahydrothiophene Carbaldehydes 1 to Tetrahydrothiophen-3-ols 7$



baldehydes 1 undergo a smooth quantitative reduction to the corresponding alcohols 7 without any racemization (Scheme 2). Even in the presence of AcOH we observed no elimination

reaction leading to dihydrothiophenes which could then spontaneously oxidize to the more stable aromatic thiophenes.

Base-Catalyzed Domino Reaction. The course of the organocatalytic domino reaction is dependent on variations in the cyclization reaction step. Temperature and solvent have an influence on yield and enantioselectivity, and the additive benzoic acid increases the rate of the domino reaction path to the tetrahydrothiophene carbaldehydes **1**. Changing the additive benzoic acid to a base, we observed in several cases a competing reaction path and formation of tetrahydrothiophene **2**. Therefore, we tested the effect of different additives on the conversion and regioselectivity of the domino reaction of (*E*)-4-methylpent-2-enal **4a** with 2-mercapto-1-phenylethanone **5**. The results are presented in Table 3.

No cyclization reaction was observed in the case of NaOH as additive (Table 3, entry 1). The domino cyclization reaction proceeds to the tetrahydrothiophenes with low conversion using LiOH, Na₂HPO₄, Na₂CO₃, Cs₂CO₃, or Et₃N (Table 3, entries 2, 3, and 5–7), while applying NaHCO₃ as the additive leads in the reaction of (*E*)-4-methylpent-2-enal **4a** and 2-mercapto-1-phenylethanone **5** to 97% conversion (entry 4). The regiose-lectivity for the latter reaction was determined by ¹H NMR spectroscopy to be 98:2 in favor to the tetrahydrothiophene **2a**. Isolation provided the single diastereoisomer **2a** in 61% yield and 80% ee.

Experiments that probe the scope of the α , β -unsaturated aldehyde component for this domino reaction are summarized in Table 4.

The tetrahydrothiophen-3-ols 2 are formed as a single diastereomer in good yields of 43-66% yield over two steps and with 64-82% ee. The domino process, providing tetrahydrothiophen-3-ols 2, starts with a Michael addition of the thiol 5 to the α,β -unsaturated aldehyde 4, as in the asymmetric domino reaction for the formation of 1. However, the enantiomeric excess of the final products 2(64-82% ee) is lower than the tetrahydrothiophene carbaldehydes 1 (90-96% ee), derived from the acid-catalyzed domino reaction. Including the result from performing the reaction in water with benzoic acid as additive (Table 1, entry 11), it demonstrates the existence of two different pathways in the second step, the aldol reaction. One catalytic cycle is probably an asymmetric aldol reaction, catalyzed by (S)-6, which leads to an enantioenrichment for the product 1 after the Michael addition whereby the second catalytic cycle to formation of 2 is a simple enolization of the Michael adduct by NaHCO3 without further asymmetric induction. Therefore, the enantiomeric excess of 2 reflects the asymmetric induction of the Michael addition of 5 to the α . β unsaturated aldehyde 4.

An X-ray crystal structure with anomalous diffraction revealed the absolute configuration of (2S,3R,5R)-(5-ethyl-3-hydroxytetrahydrothiophen-2-yl)phenyl methanone **2c** (Figure 3).²³

An intramolecular hydrogen bond with a distance of 2.20(0) Å stabilizes the tetrahydrothiophenes, which might prevent elimination of water, leading to aromatic compounds.

Mechanistic Insights. The proposed mechanisms for the two domino reactions are summarized in Scheme 3. Michael addition of thiol **5** and the α , β -unsaturated aldehyde **4** follows the known

5

6

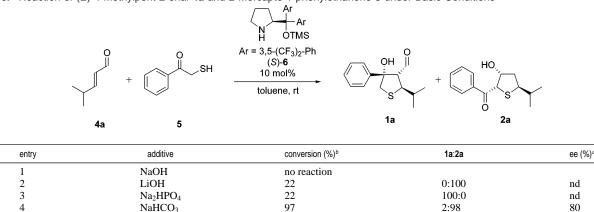
7

Table 3. Reaction of (E)-4-Methylpent-2-enal 4a and 2-Mercapto-1-phenylethanone 5 under Basic Conditions^a

nd

nd

nd

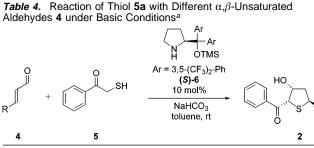


^{*a*} All reactions were performed on a 0.25 mmol scale in toluene with 10 mol % catalyst (S)-6. ^{*b*} Determined by ¹H NMR after 48 h. ^{*c*} Determined by chiral HPLC.

48

17

54



Na₂CO₃

Cs₂CO₃

Et₃N

| 4 | 5 | | 2 |
|-------|---|------------------------|---------------------|
| entry | R | yield (%) ^b | ee (%) ^c |
| 1 | Me (4b) | 2b = 59 | 74 |
| 2 | Et (4c) | 2c = 44 | 72 |
| 3 | <i>n</i> -Pr (4d) | 2d = 43 | 82 |
| 4 | <i>i</i> -Pr (4a) | 2a = 61 | 80 |
| 5 | <i>n</i> -Bu (4e) | 2e = 66 | 64 |
| 6 | (Z)-n-hex-3-en $(4g)$ | 2f = 57 | 76 |
| 7 | (CH ₂) ₂ OTBDMS (4h) | 2g = 61 | 70 |
| | | | |

^{*a*} All reactions were performed on a 0.25 mmol scale in toluene, 10 mol % catalyst, and NaHCO₃ as additive. ^{*b*} Yields of isolated product. ^{*c*} Determined by chiral HPLC.

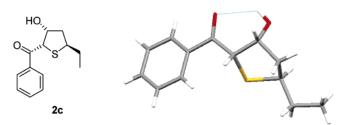


Figure 3. X-ray crystal structure of (2*S*,3*R*,5*R*)-(5-ethyl-3-hydroxytetrahydrothiophen-2-yl)phenyl methanone **2c**.

pathway of related organocatalytic transformations.^{16a,m,n,20c,d,24} The TMS-protected proline derivative (*S*)-6 generates, with the α , β -unsaturated aldehyde **4**, the iminium-ion **8** shielding the *si* side of the reactive intermediate. Nucleophilic attack of the thiol **5** approaches from the *re* side, leading to formation of a (*R*)-configured stereocenter in the enamine **9**. The diastereotopic differentiation of the nucleophile is directed from the catalyst, yielding a diastereomeric ratio of ~6:1. Hydrolysis of the

product **10** in aqueous media or in the presence of NaHCO₃ releases the catalyst (*S*)-**6** and the thioether **11**, which can, after a fast enolization to **12**, react in a diastereospecific aldol reaction leading to tetrahydrothiophene **2**.

83:17

0:100

50:50

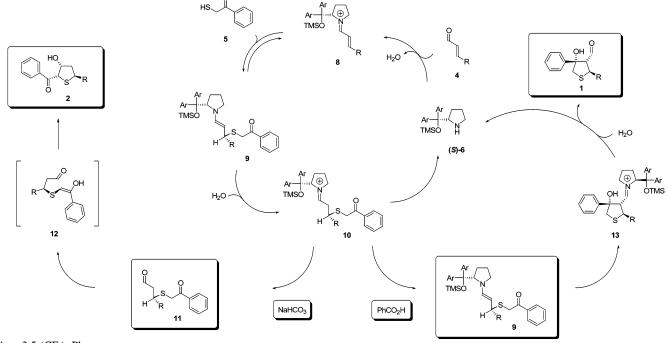
Assuming a thermodynamic-controlled (*E*)-enol in intermediate **12** with a pseudoequatorial group R, hydrogen bonding between the enol and the aldehyde supports formation of the syn relationship of the substituents in product **2**. The role of NaHCO₃ as additive is therefore to promote hydrolysis of **10** and enolization. No asymmetric induction through the catalyst (*S*)-**6** is observed for the second catalytic step in the formation of (tetrahydrothiophen-2-yl)phenyl methanones **2**.

In the presence of benzoic acid as additive in toluene we propose that no hydrolysis to the thioether 11 takes place. The catalyst remains in the catalytic cycle, forming the enamine 9 as reactive intermediate. Due to the steric hindrance of the chiral substituent in the pyrrolidine ring the enamine 9 reacts from an (E)-enamine state, attacking selectively the carbonyl moiety from the re side, leading to the observed (2R,3R,4S)-configuration of the tetrahydrothiophenes 1. Hydrolysis of the iminium-ion intermediate 13 gives the diastereomerically pure product 1 and sets the catalyst (S)-6 free. The increase of the reaction rate using benzoic acid as an additive can be explained by a possible protonation of the carbonyl group of the intermediate 9 forming a more reactive intermediate. Within this mechanistic cascade the catalyst has a multiple asymmetric induction, yielding products 1 with higher enantioenrichment (>90% ee) than the tetrahydrothiophenes 2 (70-80% ee).^{16k}

Conclusion

In summary, we have developed new and simple organocatalytic domino reactions for formation of highly functionalized optically active tetrahydrothiophenes. The catalytic domino reaction can be controlled by addition of benzoic acid, yielding tetrahydrothiophene carbaldehydes **1** in good yields and with excellent enantio- and diastereoselectivity, or NaHCO₃, giving (tetrahydrothiophen-2-yl)phenyl methanones **2** in moderate yields with very good selectivity. Furthermore, we were able

Scheme 3. Mechanism of the Domino Michael-Aldol Reaction for Formation of Optically Active Tetrahydrothiophenes



$Ar = 3,5-(CF_3)_2-Ph$

to explain the stability of these classes of compounds by hydrogen bonding and could show easy, highly efficient transformations of these compounds as a synthetic application.

Acknowledgment. This work was made possible by a grant from The Danish National Research Foundation. Thanks are expressed to Dr. Jacob Overgaard and Professor Finn Krebs Larsen from the Department of Chemistry, Aarhus University, for performing the X-ray crystal structure analysis.

Supporting Information Available: Complete experimental procedures and characterization. This material is available free of charge via the Internet at http://pubs.acs.org.

JA065507+